MTN-034 Self-collected Vaginal Swab Instructions

*To be collected even during menses

1



- 1. Wash hands with soap
- 2. Dry hands
- 3. Undress from the waist down

2





- 1. Remove cap from vial
- 2. Place the cap top side down

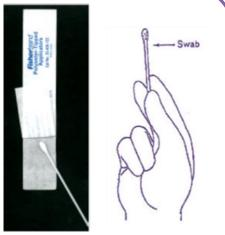
3



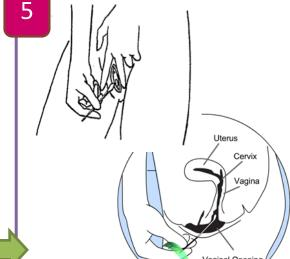


Open wrapping on the end opposite of the soft tip

4



Remove swab and hold away from the soft tip



- 1. Open your inner labia with one hand.
- 2. Hold the plastic swab shaft with thumb and first finger of the other hand.
- 3. Insert the soft tip of the swab into your vagina approximately 4-5 cm (about the length of your little finger).
- 4. Spin the swab touching all walls of the vagina for 10-20 seconds (counting thousand one, thousand two...).
- 5. Remove slowly while still spinning swab.

MTN-034 Self-collected Vaginal Swab Instructions (Continued)

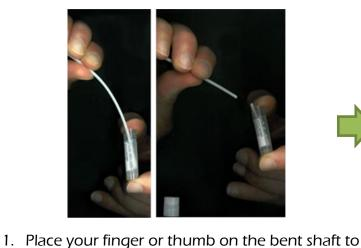
6



Hold the vial upright and place the soft tip of swab into vial.

7a

Vial Secured by Participant



prevent swab from coming out of vial.

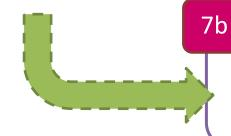




- 2. Wash hands
- 3. Give vial to study staff

1. Place the cap on vial

- 2. Bend the shaft back and forth
- 3. Break the shaft off leaving only the soft tip in the vial.



Vial Secured by Staff

Place vial with unbroken swab shaft into a rack on a table provided as directed by staff or hand to staff

NOTE: Hand-off for staff to seal vail must be done immediately following collection